

### Six Beam 4 x 4 MIMO Special Events Antenna DATA SHEET

### MBM6F-U3B

23	<ul> <li>Three foot (1.0 m) tall, single band, twenty-four port Multifunction Multibeam array. Containing Six Independent LTE Optimized Beams with 4x4 MIMO capability or Twelve Independent LTE Optimized Beams with 2x2 MIMO capability covering 1695-2400 MHz frequencies, an Industry First</li> </ul>
	<ul> <li>Twenty-Four High Band Dual-Pol +45°/-45°ports (Two or Four ports per Beam) covering 1695-2400 MHz in a single antenna</li> </ul>
· · ·	<ul> <li>Full Spectrum Compliance for 1695-2400 MHz Frequencies</li> </ul>
	<ul> <li>Unique Antenna Configuration provides the end user with complete flexibility with both the MIMO Configuration and High Band Frequency Configuration of each beam, an Industry First</li> </ul>
	<ul> <li>Deployment of a 4x4 MIMO LTE Optimized Beam allows for greater capacity and data throughput over a conventional 2x2 MIMO LTE Optimized Beam deployment. Essential for today's LTE Data Driven Networks</li> </ul>
	<ul> <li>LTE Optimized Beams for improved LTE data throughput by minimizing beam crossover, providing for an efficient use of valuable radio capacity and frequency spectrum. Essential for today's LTE Data Driven Networks</li> </ul>
. •	<ul> <li>LTE Optimized FBR, USLS and Co-Pol Beam Isolation Performance. Essential for today's LTE Data Driven Networks</li> </ul>
	Exceeds minimum PIM performance requirements
Overview	
	This CCI Multifunction Multibeam Antenna contains Six Independent LTE Optimized Beams with 4x4 MIMO capability or Twelve Independent LTE Optimized Beams with 2x2 MIMO capability. This Multifunction Multibeam Antenna is intended for use at data hotspots and other congested locals, where social media and the ability to share photos and videos and other high demand applications require high capacity and high data rates.
	This Multifunction Multibeam Antenna enables maximum spectrum re-use by sectorization, greatly increasing network capacity. With deployment of 4x4 MIMO (on any of the beams available), capacity and data throughput is greatly enhanced, over a conventional 2x2 MIMO beam deployment. Our LTE Optimized Beam Design approach provides fast roll off between beams, minimizing interference between sectors thus increasing the carrier to interference plus noise (CINR) ratio and lowering soft handover losses in LTE networks. Such an approach enhances data transfer rates within LTE networks.
	The single panel design of the CCI Multifunction Multibeam Special Event Antenna offers the opportunity to reduce antenna count and directly replaces multiple narrow beam antennas. The antenna minimizes the need for optimization as each beam is spaced optimally for maximum throughput thus providing significant CAPEX and OPEX cost savings.
	CCI antennas are designed and produced to ISO 9001 certification standards for reliability and quality in our state-of-the-art manufacturing facilities.
Applications	<ul> <li>Upgrade of data-throughput and capacity, through the use of 4x4 MIMO</li> </ul>
	<ul> <li>Opyrade of data-throughput and capacity, through the use of 4x4 MIMO deployment</li> </ul>

- deployment
- Antenna intended for use where data throughput and capacity needs are paramount



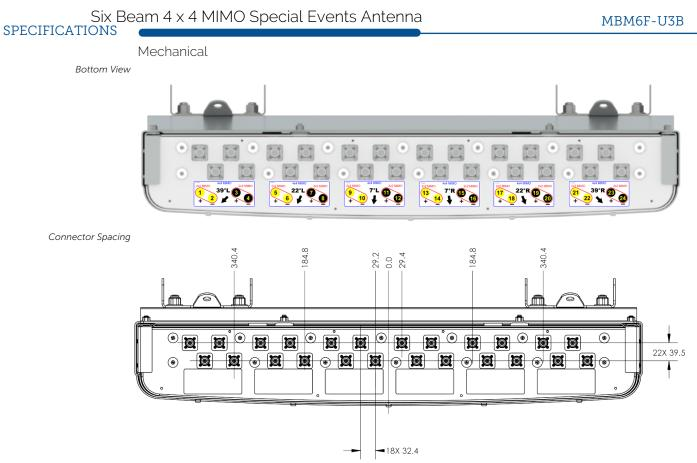
# Six Beam 4 x 4 MIMO Special Events Antenna SPECIFICATIONS

### MBM6F-U3B

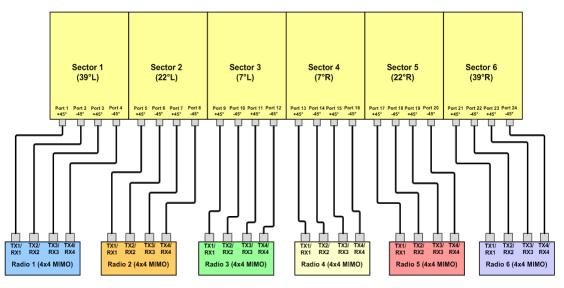
Electrical					
Ports	24 × High Band Ports for 1695-2400 MHz				
Frequency Range	1695-1880 MHz	1850-1995 MHz	1920-2180 MHz	2300-2400 MHz	
Gain	19.9 dBi	20.8 dBi	21.0 dBi	21.8 dBi	
Azimuth Beamwidth (-3dB)	11.2°	10.0°	9.4°	7.9°	
Azimuth Beam Crossover	10.1 dB	10.0 dB	9.9 dB	10.2 dB	
Elevation Beamwidth (-3dB)	17.9°	16.0°	15.3°	13.1°	
Electrical Downtilt	7°	7°	7°	7°	
Elevation Sidelobes (1st Upper) (Typ.)	< -22 dB	< -19 dB	< -18 dB	< -16 dB	
Front-to-Back Ratio @180° (Typ.)	> 35 dB	> 35 dB	> 35 dB	> 35 dB	
Cross-Polar Discrimination (at Peak)	> 22 dB	> 22 dB	> 22 dB	> 21 dB	
Cross-Polar Port-to-Port Isolation	> 25 dB	> 25 dB	> 25 dB	> 25 dB	
Interbeam Co-Pol Isolation	> 15 dB	> 15 dB	> 15 dB	> 15 dB	
Interbeam Co-Pol isolation (Non-Adjacent Beams) (Worse Case)	> 12 dB	> 12 dB	> 12 dB	> 12 dB	
Voltage Standing Wave Ratio(VSWR)	< 1.5:1	< 1.5:1	< 1.5:1	< 1.5:1	
Passive Intermodulation (2×20W)	≤ -153 dBc	≤ -153 dBc	≤ -153 dBc	≤ -153 dBc	
Input Power Continuous Wave (CW)	200 watts	200 watts	200 watts	200 watts	
Polarization	Dual Pol 45°	Dual Pol 45°	Dual Pol 45°	Dual Pol 45°	
Input Impedance	50 ohms	50 ohms	50 ohms	50 ohms	
Lightning Protection	DC Ground	DC Ground	DC Ground	DC Ground	

Mechanical	
Dimensions (L×W×D)	40.0×43.5×7.0 in (1017×1104×177 mm)
Survival Wind Speed	> 150 mph (> 241 kph)
Front Wind Load	371 lbs (1652 N) @ 100 mph (161 kph)
Side Wind Load	67 lbs (296 N) @ 100 mph (161 kph)
Equivalent Flat Plate Area	14.5 ft <sup>2</sup> (1.3 m <sup>2</sup> )
Weight *	88.0 lbs (39.9 kg)
Connector	24× 4.3-10 female
Package Dimensions (LxWxD)	53.9×46.5×16.1 in (1370×1180×410 mm)
Package Weight	146.6 lbs (66.5 kg)
Mounting Pole	2 to 5 in (5 to 12 cm)
Mounting Pole Spacing	31.5 in (800 mm)

\* Weight excludes mounting



Radio Connects Options



MBM Series "U Band" Multisector Antenna (4x4 Connection)

www.cciproducts.com extending wireless performance

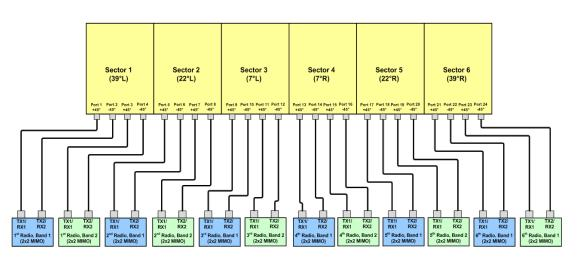
3



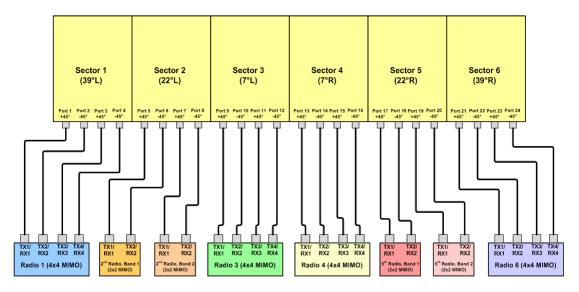
Six Beam 4 x 4 MIMO Special Events Antenna SPECIFICATIONS

MBM6F-U3B

Mechanical



MBM Series "U Band" Multisector Antenna (2x2\_Two Band Connection)



MBM Series "U Band" Multisector Antenna (4x4\_and\_2x2 Mixed Connection)

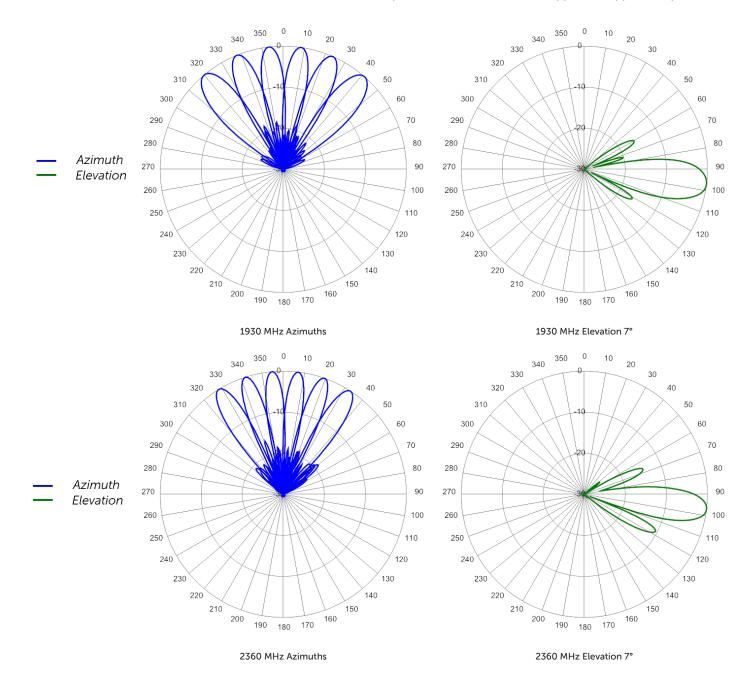


# Six Beam 4 x 4 MIMO Special Events Antenna SPECIFICATIONS

### MBM6F-U3B

### Typical Antenna Patterns

For detailed information on additional antenna patterns, contact customer support at support@cciproducts.com



www.cciproducts.com E X T E N D I N G WIRELESS PERFORMANCE

5



# Six Beam 4 x 4 MIMO Special Events Antenna ORDERING

MBM6F-U3B

Parts & Accessories

MBM6F-U3BA-K3 foot (1.0 m) Special Events 6-Beam MIMO Antenna with<br/>fixed electrical tilt, 4.3-10 connectors and MBK-10<br/>mounting brackets.MBK-10Mounting bracket kit (top and bottom) with 0° to 10°<br/>mechanical tilt adjustment (x2)





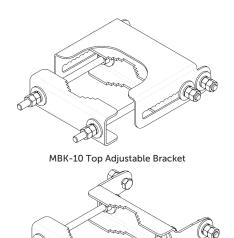
ACCESSORIES

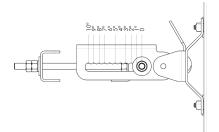
# Antennas

## Mounting Bracket Kit

**MBK-10** 

Mechanical				
	14.0 lbs (6.4 kg)			
	23.6 in (600 mm)			
Mounting Pole Dimension	2 to 5 in (5 to 12 cm)			
Fastener Size	M12			
Installation Torque	40 ft·lb (54 Nm)			
Mechanical Tilt Adjustment	0° - 10°			





MBK-10 Top Adjustable Bracket Side View

MBK-10 Bottom Fixed Bracket

S

Ð

www.cciproducts.com extending wireless performance

7



## Six Beam 4 x 4 MIMO Special Events Antenna STANDARDS &

MBM6F-U3B

STANDARDS & CERTIFICATIONS

Standards & Compliance

Environmental	IEC 60068-2-1, IEC 60068-2-2, IEC 60068-2-5,
	IEC 60068-2-6, IEC-60068-2-11, IEC 60068-2-14,
	IEC 60068-2-18, IEC 60068-2-27, IEC 60068-2-29,
	IEC 60068-02-30, IEC 60068-2-52, IEC 60068-2-64,
	GR-63-CORE 4.3.1, EN 60529, IP 24

Certifications

Federal Communication Commission (FCC) Part 15 Class B, ISO 9001





02/25/2021